



Mahatma Gandhi University Priyadarsini Hills P. O. Kottayam, Kerala - 686560

(Re-accredited by NAAC with A Grade)

Feedback Analysis

Academic Peers: 2021-22

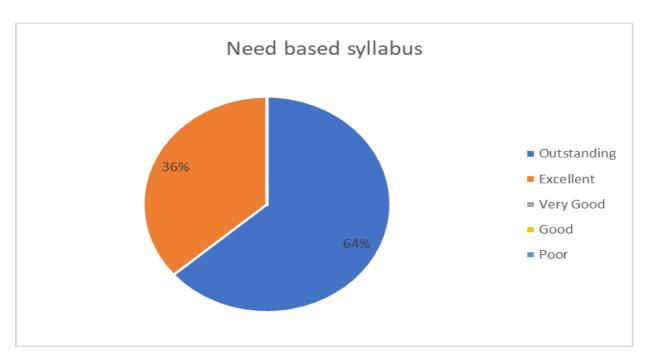
Feedback Analysis - Academic Peers

The link for data collection is given below.

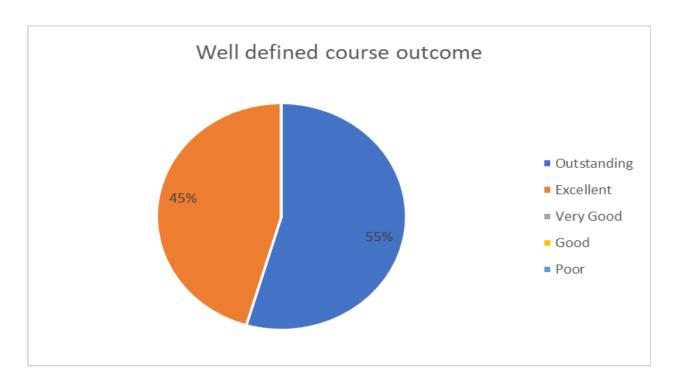
https://www.iqacmgu.org/FeedBack/feedback?id=HH3uwBhIciljTQmhxRXyP5TmKX 7biurSo9CjrjsyVfXCS4mQ6q

Sl. No.	Description	Outstanding (%)	Excellent (%)	Very Good (%)	Good (%)	Poor (%)
1	Curriculum and Syllabus are need based	63.64	36.36	0	0	0
2	The course outcomes are well defined and clear	54.55	45.45	0	0	0
3	The course has good balance between theory and application	45.45	54.55	0	0	0
4	The syllabus of this course will increase the knowledge and perspective of students in subject area	63.64	36.36	0	0	0
5	Aims and objectives of the syllabi are well defined and clear to teachers and students.	45.45	54.55	0	0	0

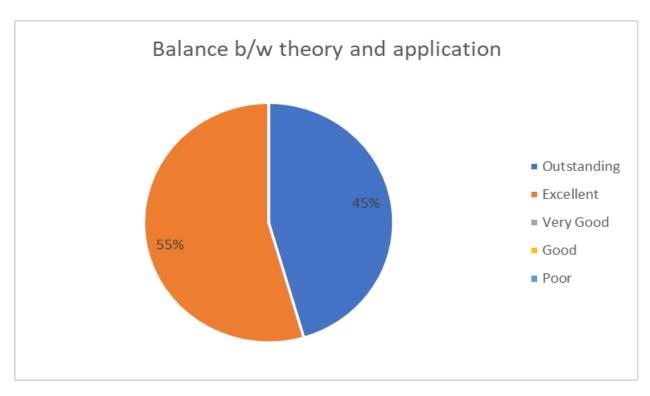
6	Course content is followed by corresponding reference books/materials.	18.18	72.73	0	9.09	0
7	The course /program of studies carries a sufficient number of optional papers.	36.36	63.64	0	0	0
8	The books prescribed/listed as reference materials relevant, updated and appropriate.	9.09	81.82	0	9.09	0
9	Being a member of the evaluation board, I enjoy the freedom to prepare changes in curriculum.	27.27	45.45	18.18	0	9.09
10	Being a member of the viva board, I have the freedom to provide suggestions to students for further improvement.	36.36	54.55	9.09	0	0



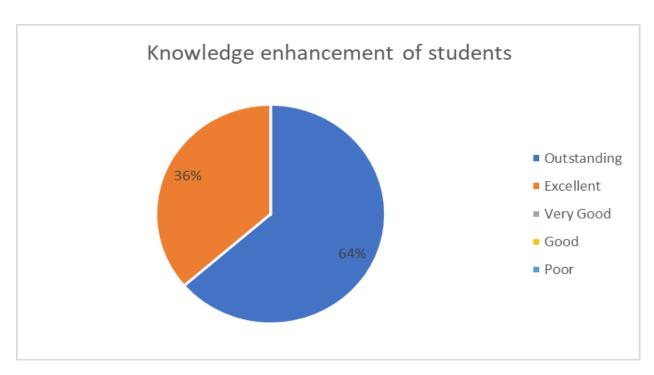
The responses received from academic peers for need based syllabus show that 64 % responded outstanding, and 36% Excellent.



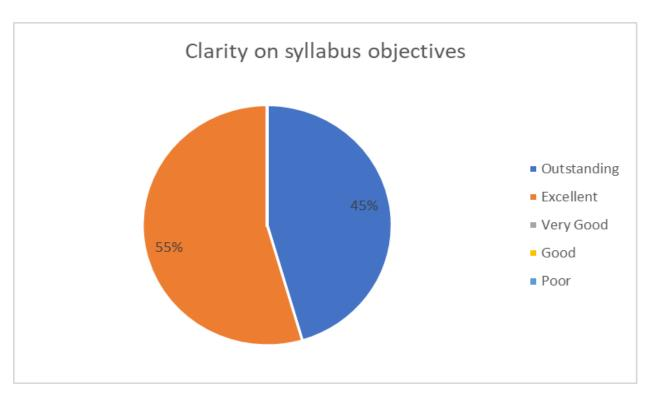
The responses received from academic peers for well defined course outcome show that 55% responded outstanding, and 45% Excellent.



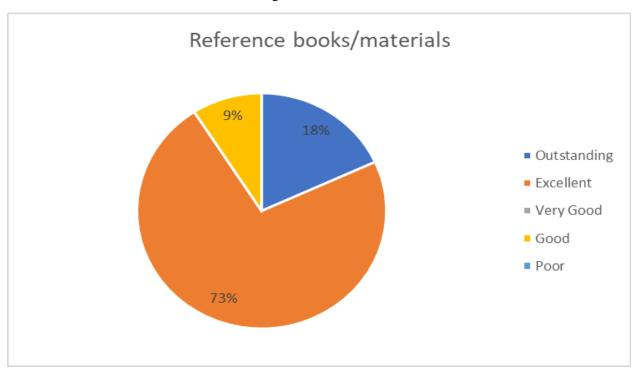
The responses received from academic peers for balance between theory and application show that 45% responded outstanding, and 55% Excellent.



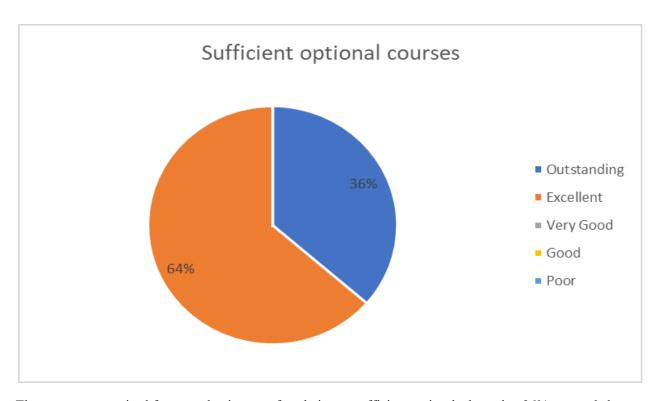
The responses received from academic peers for knowledge enhancement of students show that 64% responded outstanding, and 36% Excellent.



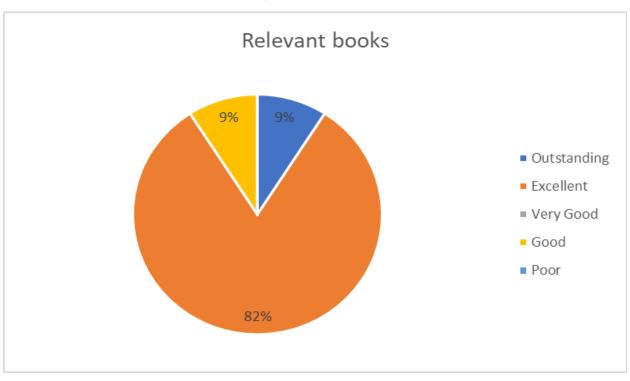
The responses received from academic peers for clarity on syllabus objectives show that 45% responded outstanding, and 55% Excellent.



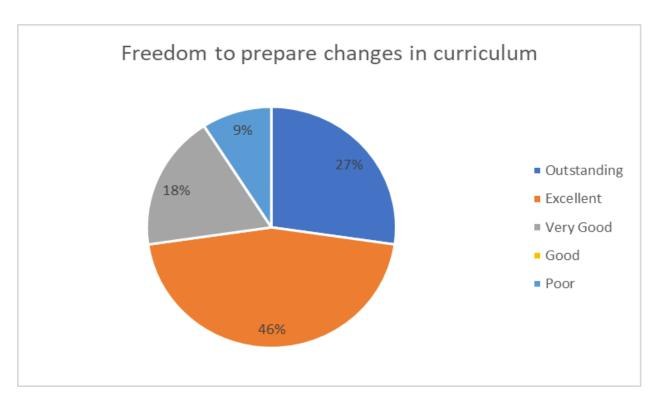
The responses received from academic peers for clarity on reference books/ materials show that 18% responded outstanding, 73% Excellent and 9% Good.



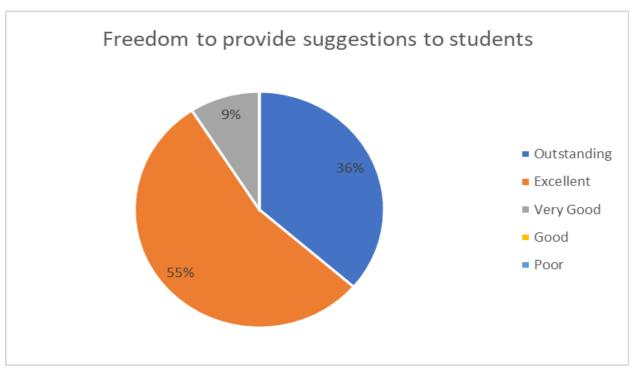
The responses received from academic peers for clarity on sufficient optional show that 36% responded outstanding, and 64% Excellent.



The responses received from academic peers for clarity on relevant books/ materials show that 9% responded Outstanding, 82% Excellent and 9% Good.



The responses received from academic peers for freedom to prepare changes in curriculum show that 27% responded Outstanding, 46% Excellent, 18% Very Good and 9% Poor.



The responses received from academic peers for freedom to prepare changes in curriculum show that 36% responded Outstanding, 55% Excellent, and 9% Very Good.