

MAHATMA GANDHI UNIVERSITY



Mahatma Gandhi University Priyadarsini Hills P. O. Kottayam, Kerala - 686560

(Re-accredited by NAAC with A Grade)

Feedback Analysis

Employers : 2021-22

Feedback Analysis - Employers

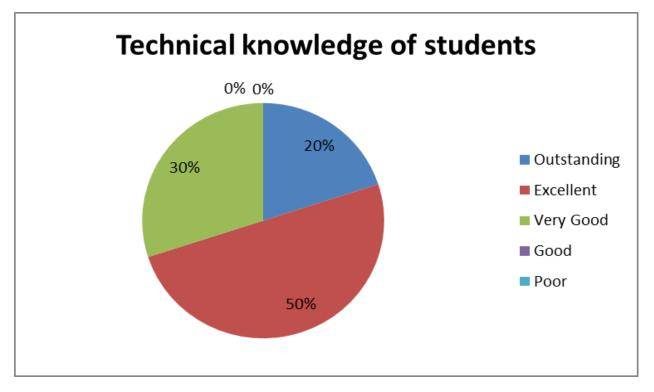
The link for data collection is given below.

https://www.iqacmgu.org/FeedBack/feedback?id=L1SYIDONI2h5iuTn9QPRJf3rSg9ag zRJaRJIa30a4hpXdcYmXb

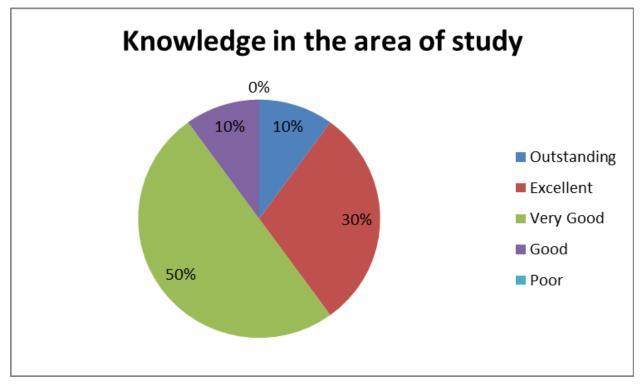
S. No.	Description	Outstanding (%)	Excellent (%)	Very Good (%)	Good (%)	Poor (%)
1	The technical knowledge of the students is good	20	50	30	0	0
2	The curriculum and syllabus provide sufficient knowledge in the area of study	10	30	50	10	0
3	The students are able to work as part of the team	30	30	40	0	0
4	The students maintain cordial relation with peers and seniors	30	40	30	0	0
5	Communication skills of the students are good	22.22	66.67	11.11	0	0
6	Students have the required managerial / leadership qualities	0	90	10	0	0

Feedback Form for Employers

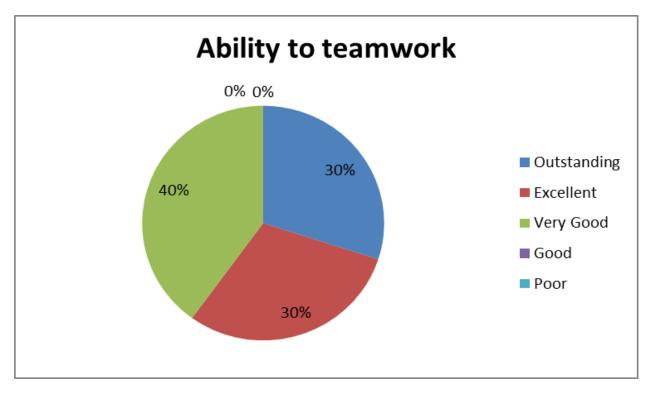
	Students volunteer to get into nevy					
7	Students volunteer to get into new initiatives taken up by the industry	30	20	50	0	0
8	Students contribute substantially to the growth of the industry	10	40	50	0	0
9	Students align themselves to the demanding needs of the industry	10	50	40	0	0
10	The curriculum and non-curricular initiatives taken up by MGU has helped the	30	20	50	0	0
	students to attain the required competency level					
11	Students have the ability to learn industrial practices fast and mold themselves into the stream	20	50	30	0	0
12	Relationship with seniors/peers/subordinates	30	40	30	0	0
13	Ability and motivation for social activity	10	60	30	0	0
14	Obligation to work beyond schedule if required	0	60	40	0	0
15	Overall impression about their performance	10	60	30	0	0



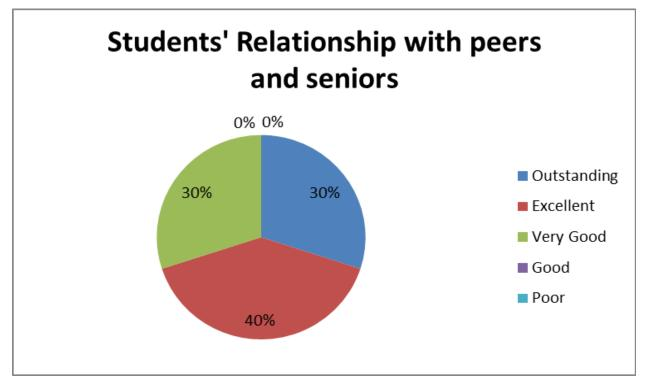
The responses received from employers for Technical knowledge of students show that 20% responded outstanding, 50% Excellent and 30% Very Good respectively.



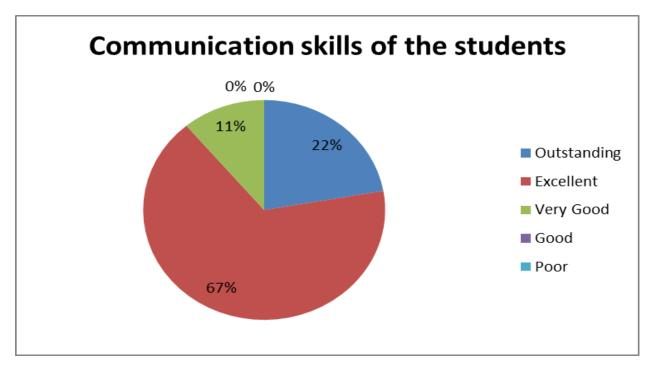
The responses received from employers for knowledge in the area of study show that 10% responded outstanding, 30% Excellent, 50% Very Good and 10% Good respectively.



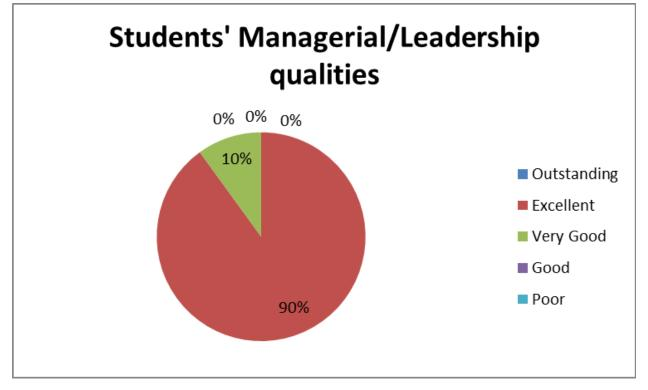
The responses received from employers for knowledge in the area of study show that 30% responded outstanding, 30% Excellent and 40% Very Good respectively.



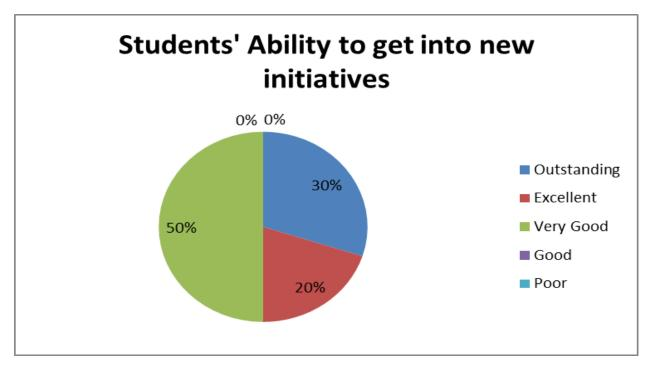
The responses received from employers Students' Relationship with peers and seniors show that 30% responded outstanding, 40% Excellent and 30% Very Good respectively.



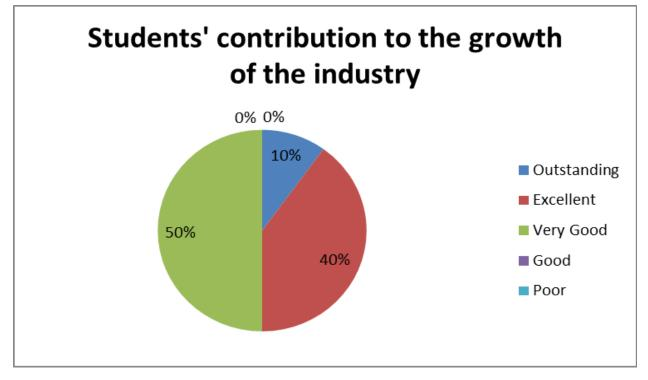
The responses received from employers for communication skills of the students show that 22% responded outstanding, 67% Excellent and 11% Very Good respectively.



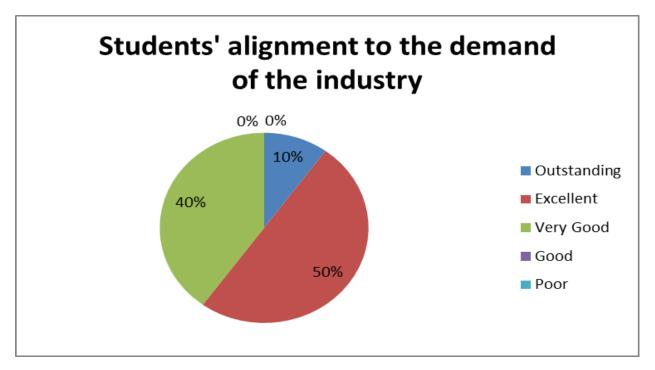
The responses received from employers for students' managerial/leadership qualities show that 90% responded Excellent and 10% Very Good respectively.



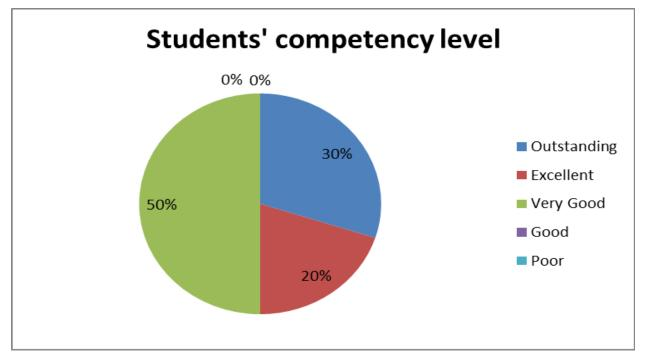
The responses received from employers for students' ability to get into new initiatives show that 30% responded outstanding, 20% Excellent and 50% Very Good respectively.



The responses received from employers for students' contribution to the growth of the industry show that 10% responded outstanding, 40% Excellent, and 50% Very Good respectively.



The responses received from employers for alignment to the demand of the industry show that 10% responded outstanding, 50% Excellent and 40% Very Good respectively.



The responses received from employers for students' competency level show that 10% responded outstanding, 50% Excellent and 40% Very Good respectively.